
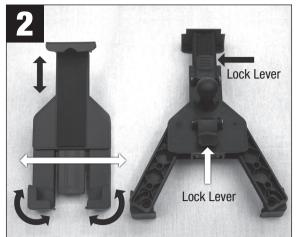
BENUTZER HANDBUCH TABLET HALTER DG305B





Easily adjust the 3-way adjustable holder to fit different-sized tablets.



Insert the ball joint into the socket of clamp, adaptor or suction cup.



Adjust the holder to your desired position. Make sure to loosen the yellow ring before adjusting the angle. Likewise, always tighten the ring after adjusting.

Smart Clamp



Open the clamp by loosening the knob, clip the clamp onto the stand, and place the tightening cube in its slot to tighten the knob.



Attach or remove the shim part to fit differentsized tubes.




Store the shim part at the arm of the clamp when it's not in use.

EZ Adapter



Suction Cup



CAUTION

This suction cup is specially designed to be used on nonporous flat and horizontal surface only.



www.herculesstands.com